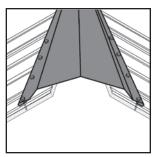
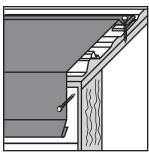
RESIDENTIAL METAL ROOFING TRIM

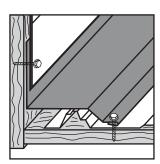




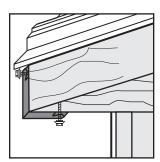
2. Ridge Cap - Caps off roof peak, protects against leaks.



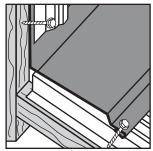
3. Rake Trim - Seals off roof where panels end at the gable.



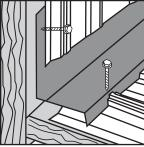
11. Side Wall Trim - Protects against leaks where a side wall connects to a lower roof.



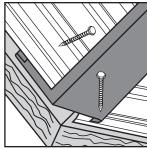
13. Fascia Trim - Conceals rafter edge. Also used to cover door jambs



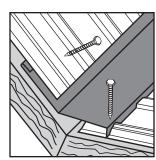
16a. End Wall - Protects against leaks where an end wall connects to a lower roof.



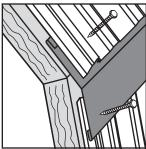
16b. Notched End Wall - Profiled fit to protect against leaks where an end wall connects to a lower roof.




19a. Transition Flashing - Protects against leaks at a pitch change from low to high.



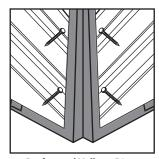
19b. Notched Transition Flashing Profiled fit to protect against leaks at a pitch change from low to high.



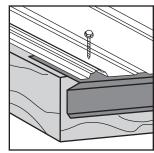
20a. Gambrel Flashing - Protects against leaks at a pitch change from high to low.



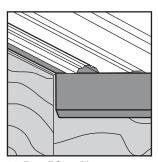
20b. Notched Gambrel Flashing - Profiled fit to protect against leaks at pitch change from high to low.



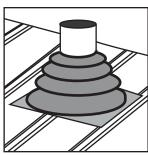
21. Preformed Valley - Directs rain water run-off where two roof slopes form a valley.



22. Drip Edge - Diverts water away from house along eave.



23. Eave Edge - Diverts water away from house along eave.



24. Pipe Boot - Protects against leaks around pipes.

